Williamsburg Town Hall Meeting

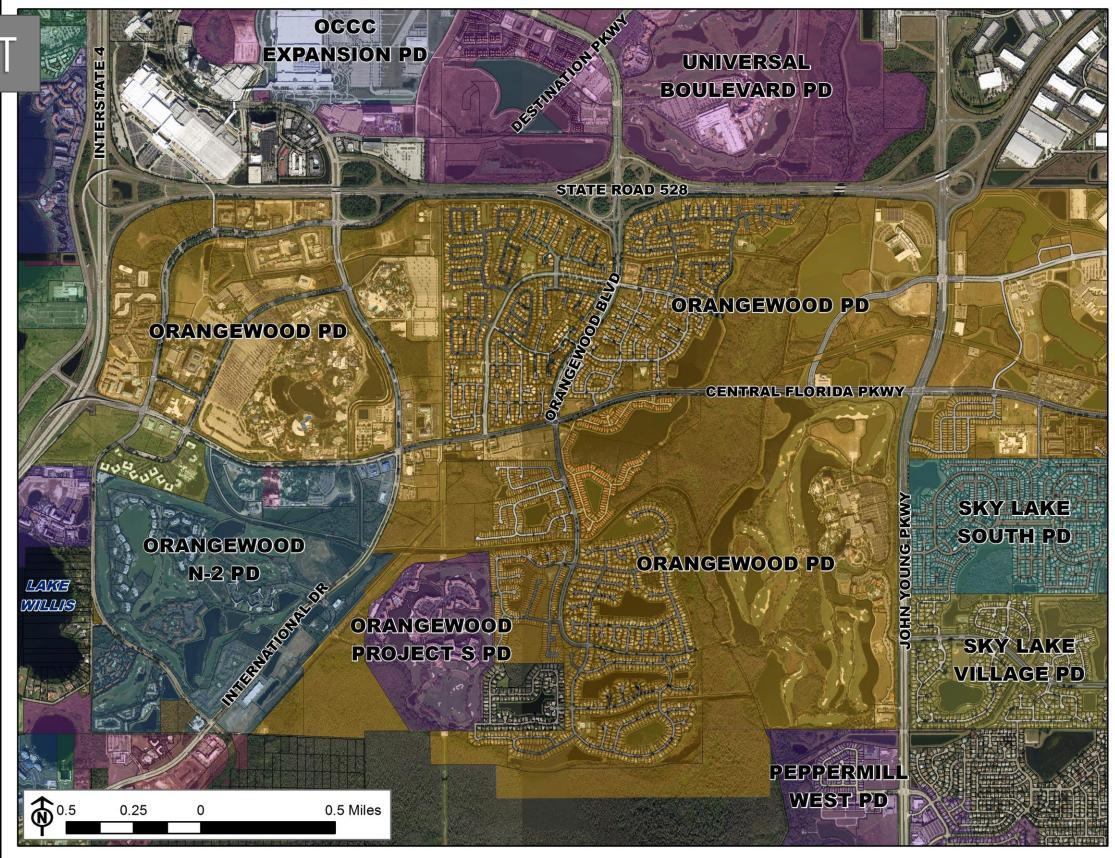
ORANGE COUNTY PLANNING DIVISION

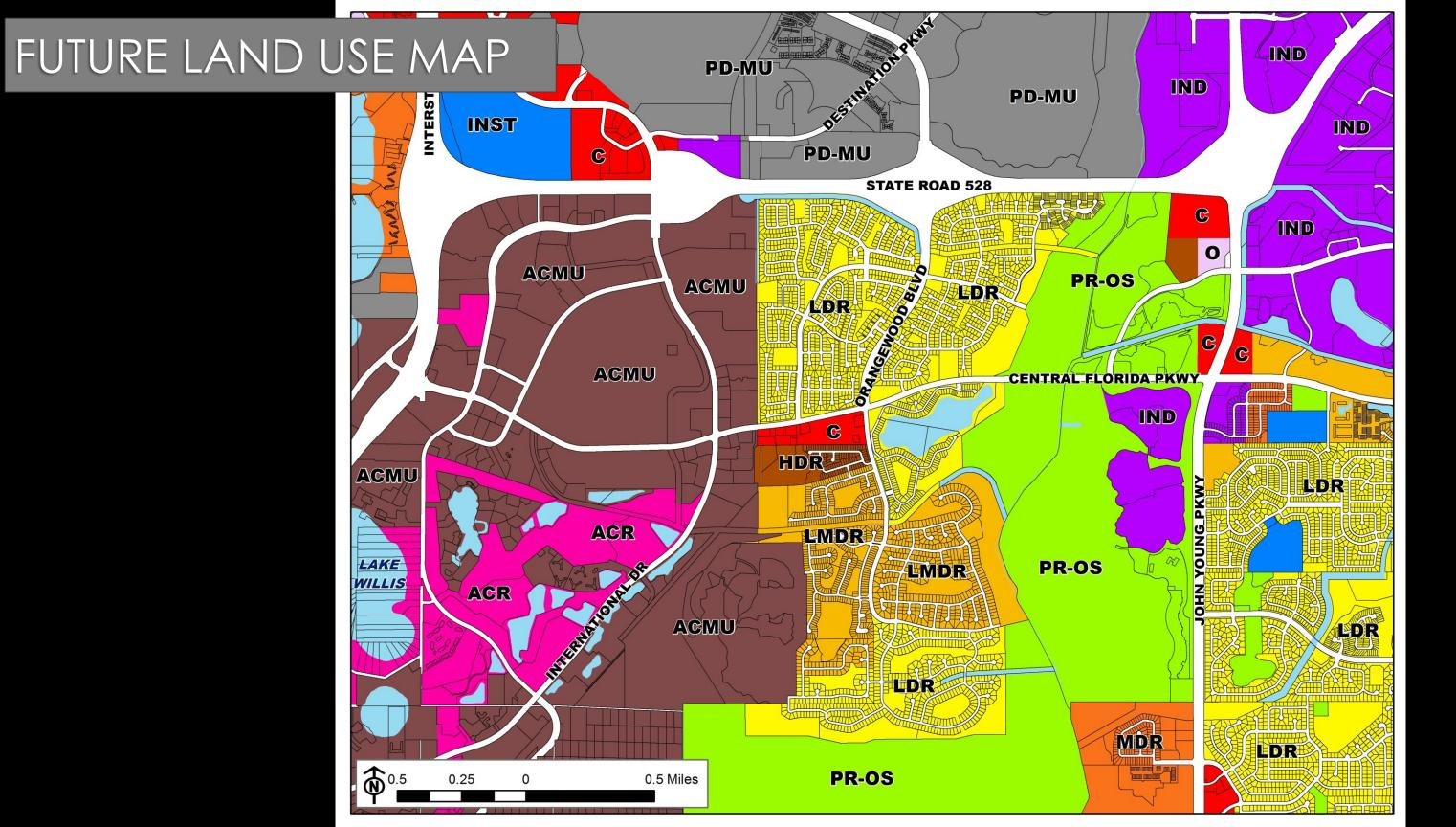
gRWCiend Filica LLC

DEVELOPMENT UPDATE

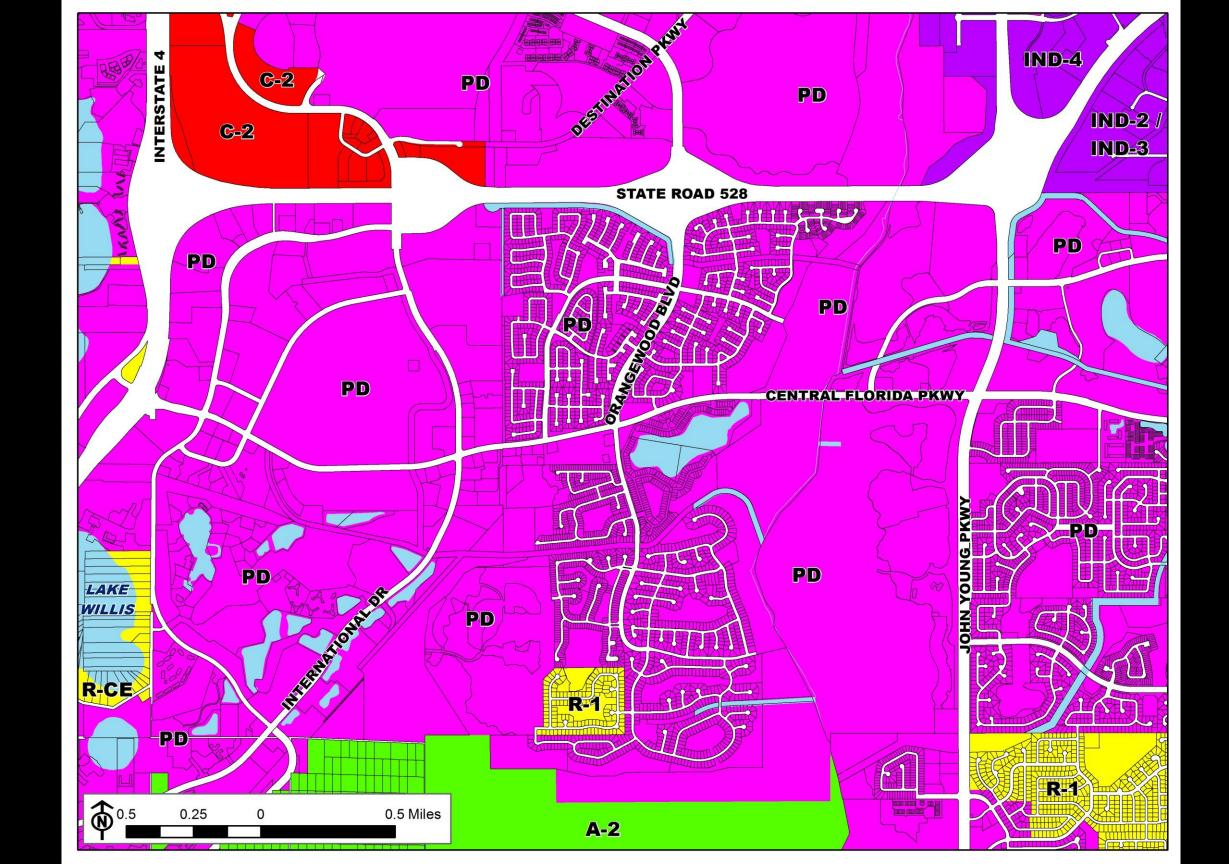
March 12, 2020

AREA CONTEXT





ZONING



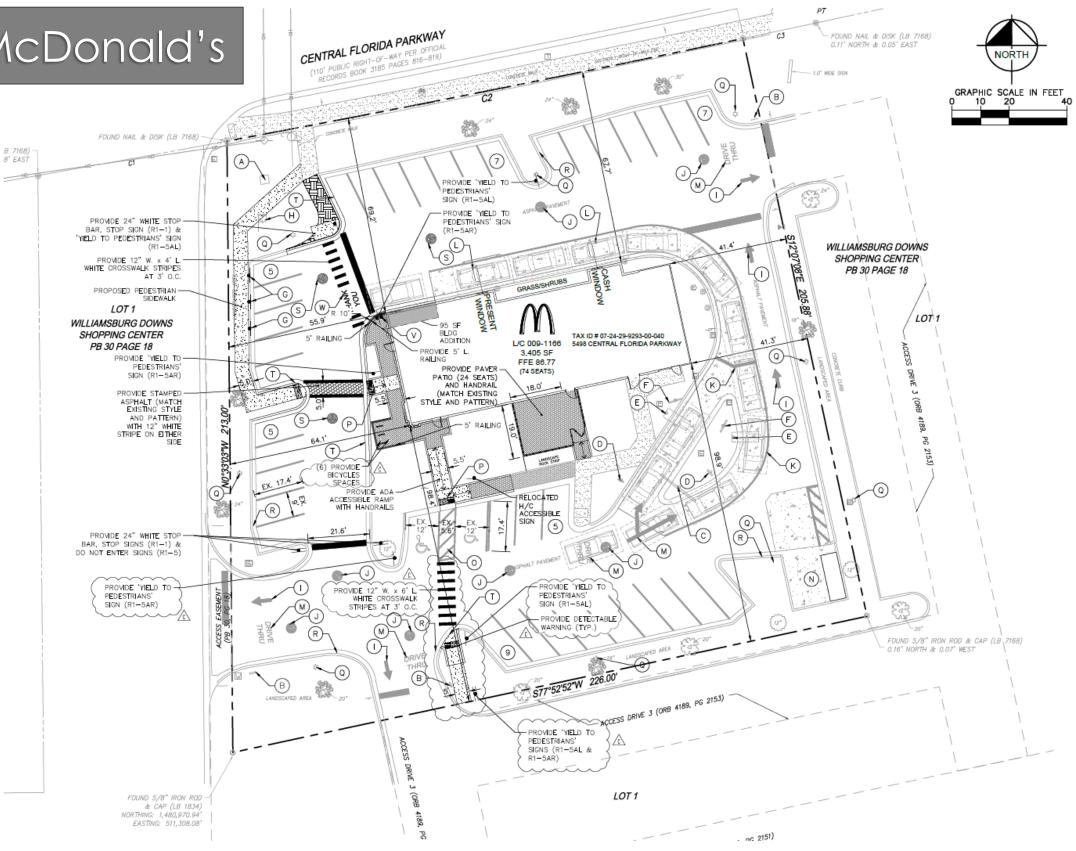
Aerial



Orangewood PD / McDonald's

- McDonald's renovation
- CFP / Gateway
- **Relocate** patio
- Add 96 sq. ft.
- DRC pending







Williamsburg Town Hall Meeting Roadway Infrastructure Improvements March 12, 2020

Roadway Production Schedule

How is the RCA process initiated?

- Identification of deficiencies through the MPO/LRTP model
- New corridors needed to mitigate transportation impacts
- Opportunities for developer partnership projects



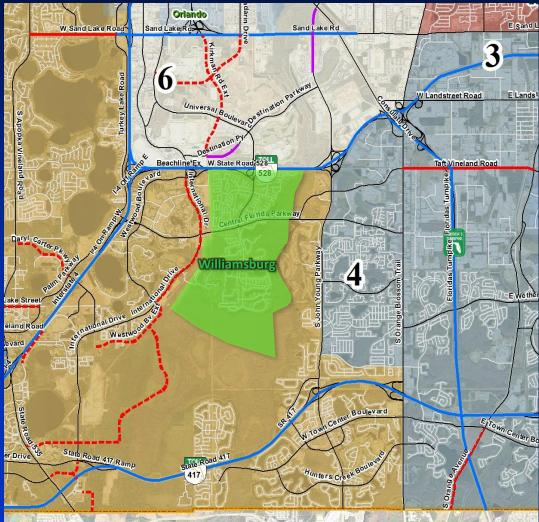
Roadway Status Briefing

1. County Road Projects:

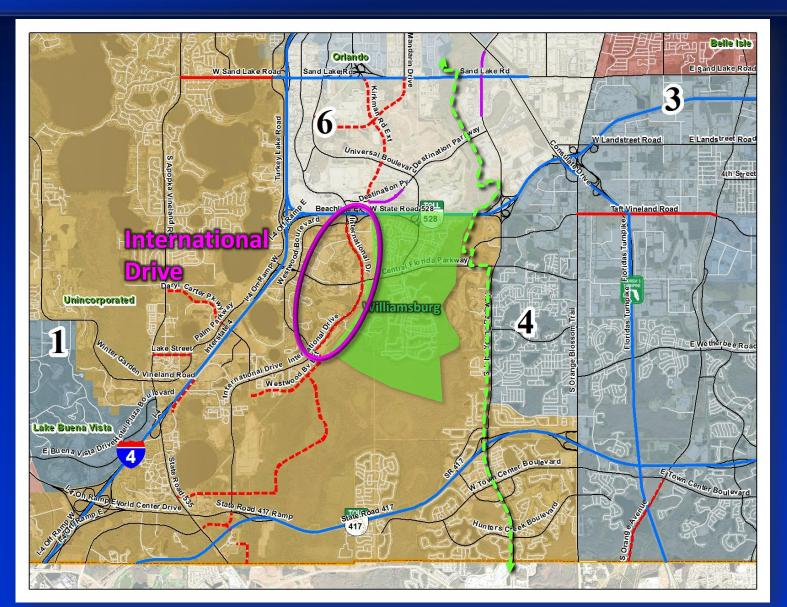
- Completed
- Studies
- In design
- Under construction
- Future

2. Trail Projects

3. State Road Projects







Completed Road Projects

Lake Willis

Lake Eve

TOLL

528

North Westwood Boulevard

SeaWorld

Central Florida Parkway

 From North Westwood Blvd. to South Westwood Blvd.

Schedule Completed



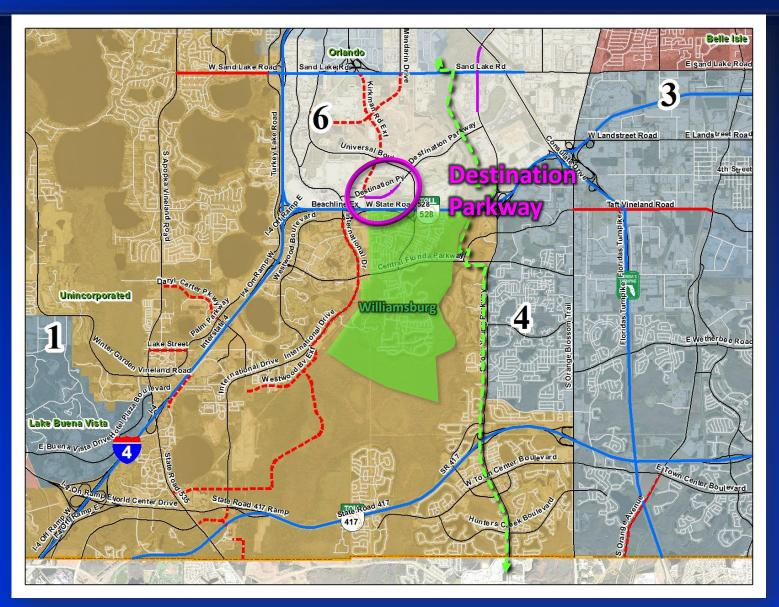
Vineland Ave. at SR-535

 Hilton Driveway to Palm Parkway (Developer partnership portion)



Schedule Completed





Completed Road Projects

Universal Boulevard

Martin Andersen-Be

)e

-Minute-Man-Ch

rad

τοι

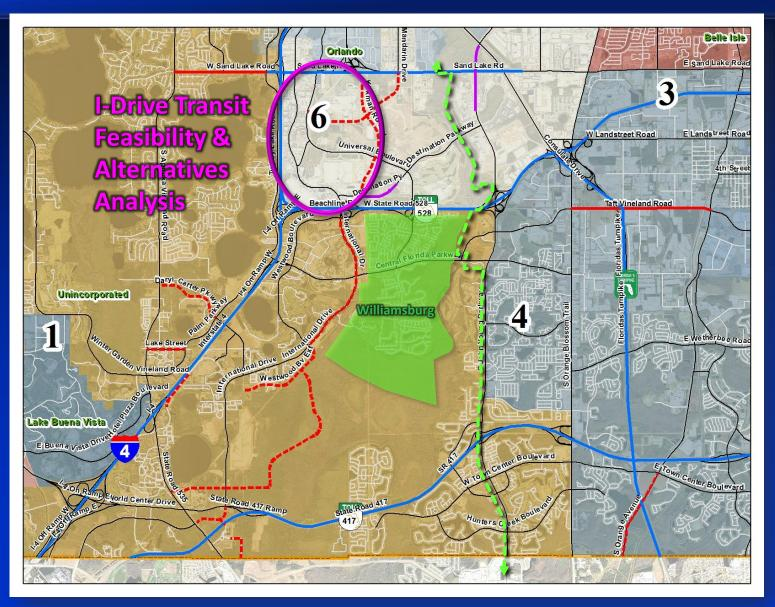
528

Destination Parkway

 Tradeshow Blvd. to East of Lake Cay Pl.

Schedule Completed



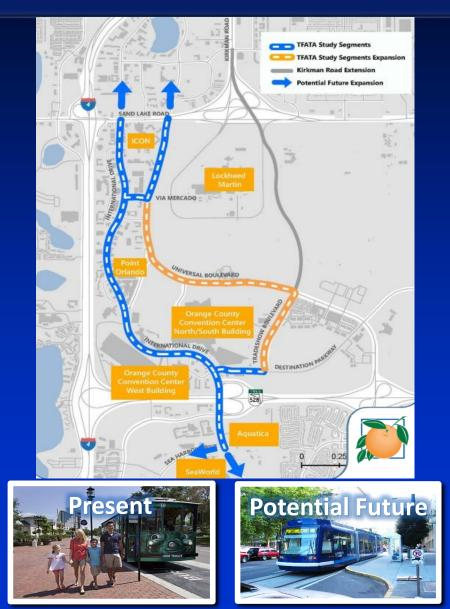


Road Project Study

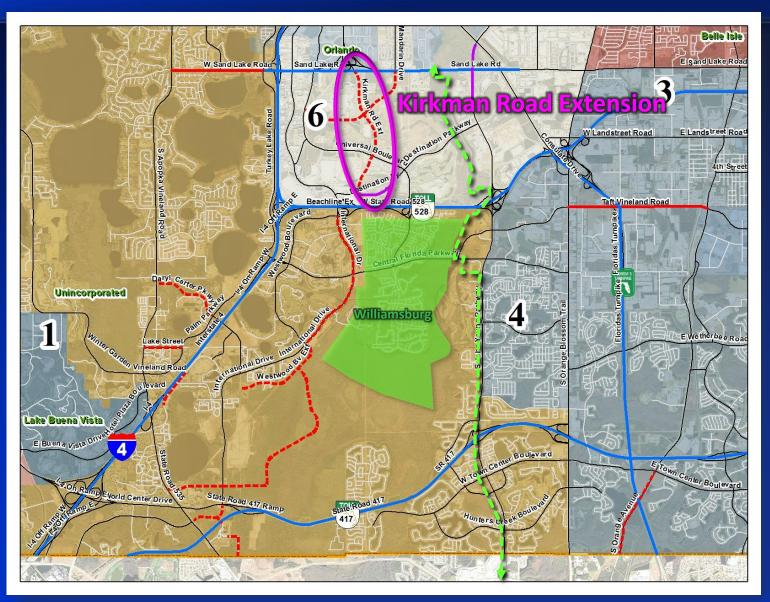
- International Drive Transit
 Feasibility and Alternative
 Technology Assessment
 - Sand Lake Rd. to South of SR-528
 - 4.3 Miles
 - Includes project advisory group
 - Data collection/Analysis
 - Vehicle and route identification
 - Federal funding eligibility
 - Study amount : \$1.05 Million

Schedule

Study Began: Dec 2018 Study End: Summer 2020









ctor Phillips

Tangelo Park

Martin Andersen Beachline Exp

Williamsburg

and Lake

Orange County

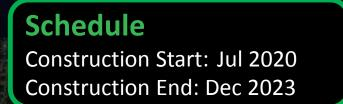
TOL

528

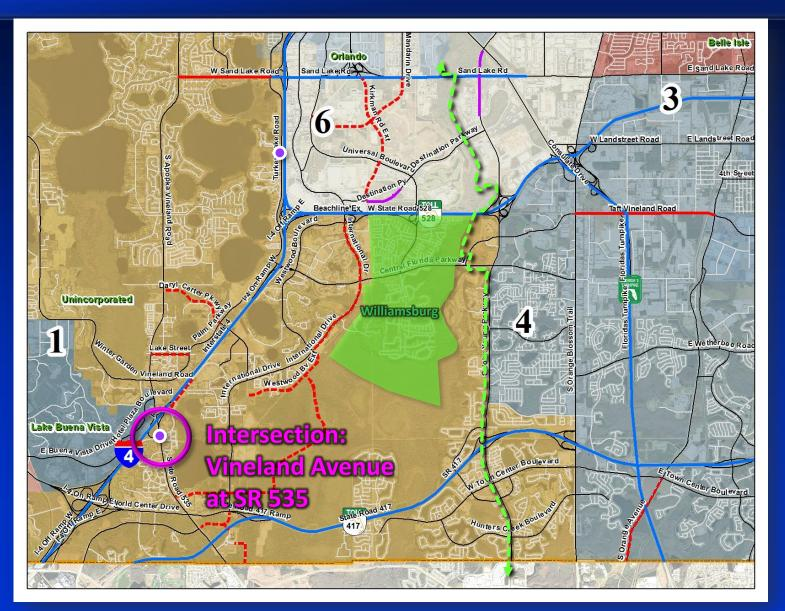
ation Cente

Kirkman Rd.

- Sand Lake Rd. to Universal Blvd.
- Public/Private partnership







Vineland Ave. at SR-535

 Add 2nd right turn lane from Vineland Ave. Add auxiliary right turn lane from Vineland Ave. to I-4 Ramp

- Signalization upgrades

Schedule

Design Completed 2017 Construction Begin Nov 2020 Construction End Jun 2021 Vineland Avenue

Sand Lake Rd.

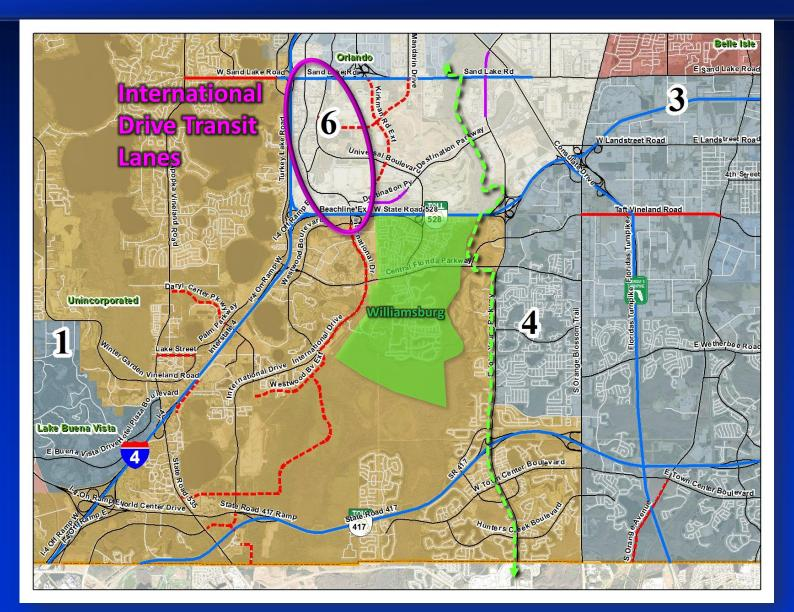
- Apopka-Vineland Rd. to Turkey Lake Rd.
- Operational/Travel lane improvements
- Multipurpose path
- Access management





Schedule

Design End Mar 2021 Construction Begins Aug 2022 Construction End Sep 2023



I-Drive Transit Lanes

- Begins at Destination Parkway, runs along I-Drive to Via Mercado, East to Universal Blvd. and turns North to Sand Lake Rd.
- Adds transit lane in each direction
- Relieves congestion and accommodates
 I-Ride Trolley and buses
- 2.5 Miles





Schedule

Construction Begin Apr 2021 Construction End Apr 2023

Intersection Project In-Design

- Wallace Rd. at Dr. Phillips Blvd.
 - Construct right turn lane on Eastbound Wallace Rd.
 - Construct left turn lane on
 Westbound Wallace Rd. at the
 YMCA





Schedule

Design Completed 2018 Construction Begin Oct 2019 Construction End Jun 2020

Intersection Project In-Design

Turkey Lake Rd. at Vineland Ave.

Construct extension of
 Southbound through and left turn lanes

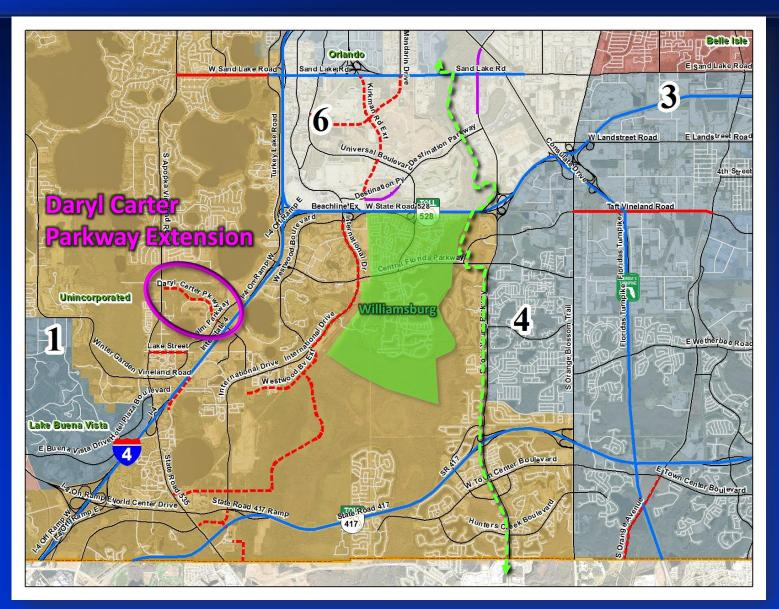


Schedule

Design Complete Mar 2020 Construction Begin Aug 2021 Construction End Aug 2022







Road Projects Under Construction

ation Club

oxfire-C

Begin Project

Palm

Daryl Carter Parkway Extension

Apopka-Vineland Rd. to
 Palm Parkway

Roa

- New 1.1 mile, 4-lane road
- Public/Private partnership project
- Two phases:
 - Palm Parkway to Hilton
 Driveway
 - Hilton Driveway to Apopka-Vineland Rd.

Schedule

Construction Began in Oct 2019 Complete in May 2021

Road Projects Under Construction

Daryl Carter Parkway Extension (2 segments)

Apopka-Vineland Rd. to Hilton
 Driveway



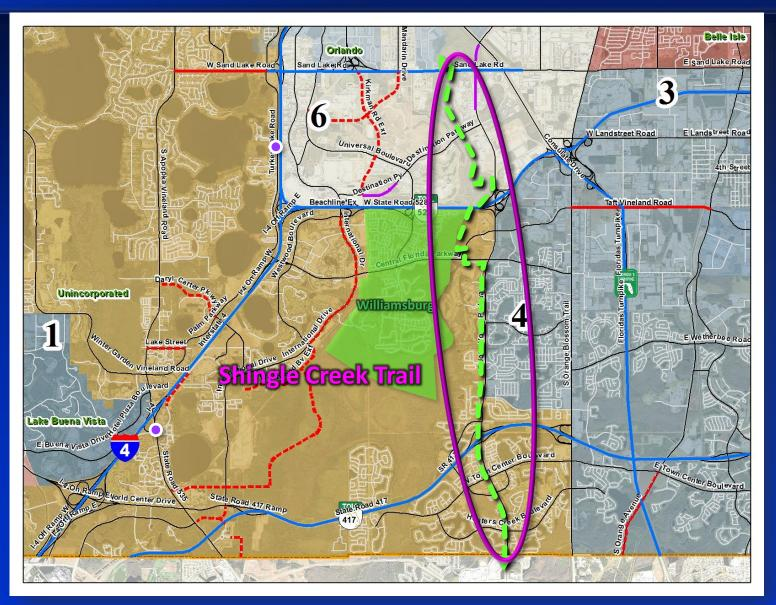
Schedule

Construction Began in Oct 2019 Complete in May 2021



- Lake Street: Apopka-Vineland Rd. to Palm Parkway
- Fenton Street: From Fenton St. to Equestrian St.
- Westwood Blvd. Extension: Wildwood Ave. to International Dr.
- Kirkman Rd. Extension: SR-528 to Sand Lake Rd.
- Lake Bryan Beach Blvd.: SR-535 to Westwood Blvd. Extension
- International Dr.: SR-535 to World Center Dr.
- Poinciana Blvd: Osceola County line to International Dr.







Shingle Creek Trail

- Osceola County to Sand Lake Rd.(8.5 Miles)
- Trail Recognized by US
 Department of Interior
 (Listed in top 100 Trails,
 2 from each State)

Schedule

<u>Phase 1</u>

- Seg. 1 Construction Feb. 2018 Dec. 2018
 Seg. 2 Construction Jul. 2021 Jul. 2022
 Seg. 3 Construction Dec. 2020 Mar. 2022
- Phase 2 Construction Nov. 2020 Sep. 2022
- Phase 3 Construction Jul. 2022 Jan 2024



Town Loop Bv.

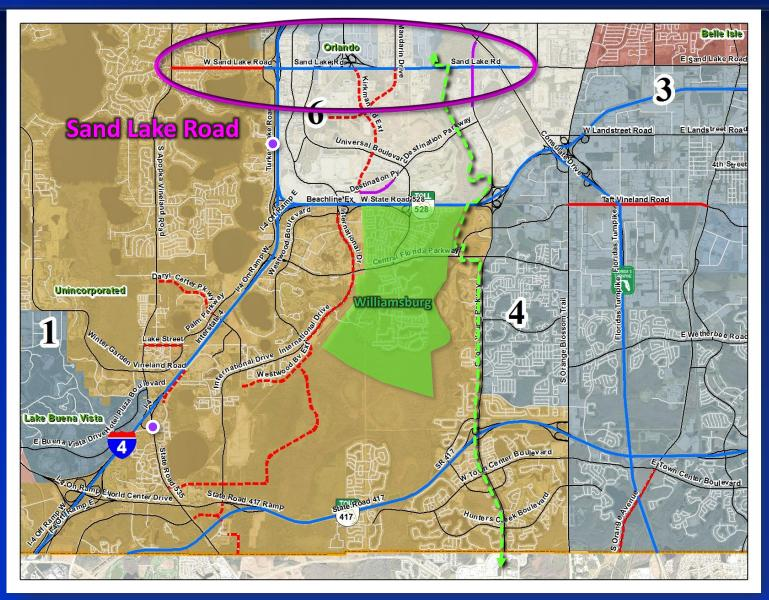
Hunters Creek

Osceola County Line

nwo

ente





County/State Road Projects

Sand Lake Rd.

- FDOT Portion
 - 3.2 Miles widening
 - New JY Parkway
 Interchange
 - New Turnpike Interchange

County Schedule

Design Start Apr 2020 End Oct 2021 Construction Start Aug 2022 End Sep 2023

> Orange County Study Completed

> > Little Sand Lake

State Schedule

beyand

Sand Lake

Construction Began October 2016 Construction Complete in Fall 2020

FDOT Construction

Tangelo Park

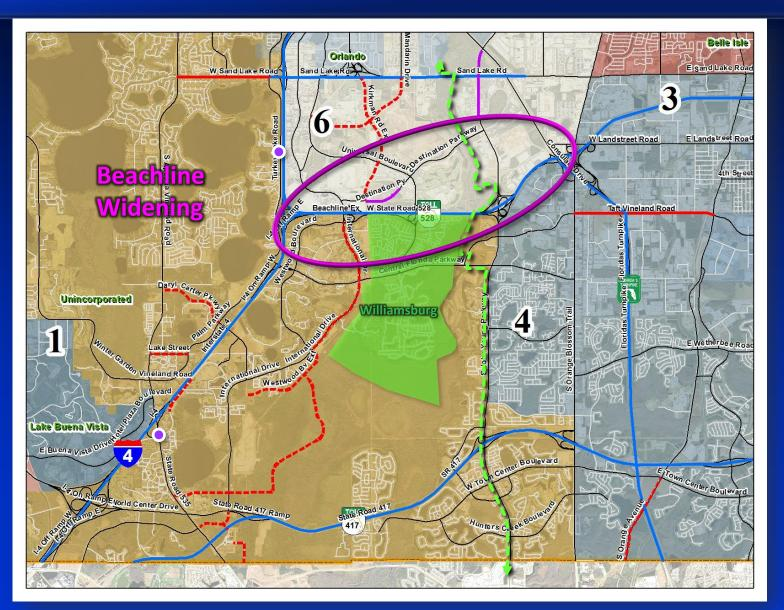
Înterchanges

Nev

91

Oak Ridge



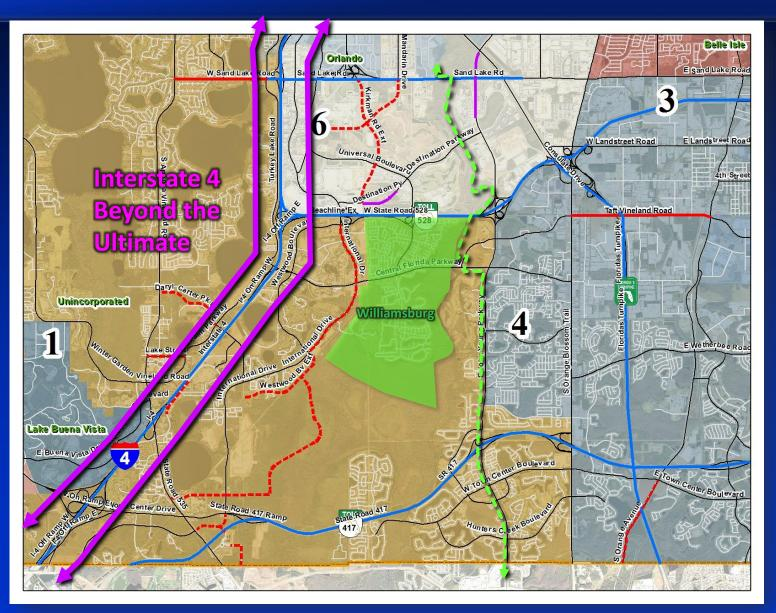




Florida's Turnpike – SR-528: I-4 to Consulate Dr.








State Road Projects

Interstate 4 Beyond the Ultimate

- Kirkman Rd. to County line
- 101 miles of I-4 widening
- Sand Lake Interchange
- Key Interchange projects:
 - Sand Lake Interchange
 - Daryl Carter/Beachline Complex
 Bear Island

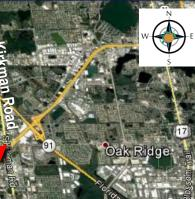
FDOT Schedule

Study CompletedJun 2018Land AcquisitionUnderwayConstructionTBD





Sand Lake Interchange



2 Doctor P illip

628 Martin Andersen

Williamsburg

Riles Is/Daryl Carter//Beachline Interchange

Lake Buena Vista Bay Lake

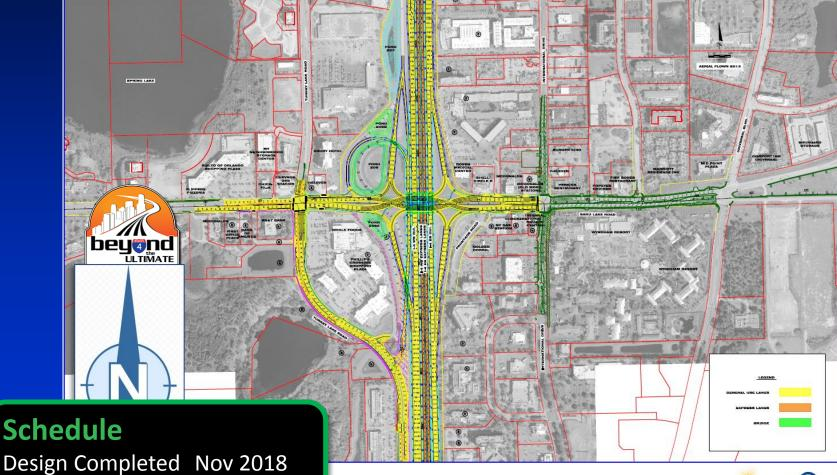
eola F

TOL 528





Sand Lake Rd. Interchange (I-4 Beyond the Ultimate)



Construction Begin 2021

SR-400 (I-4) SEGMENT 2 AKE ROAD RECOMMENDED ALTERNATIVE



State Road Projects



I-4 Beyond the Ultimate:

Daryl Carter Parkway and I-4 Interchange

- Three new ramps will connect I-4 to Daryl Carter Parkway
- Include exit ramps from both directions of I-4 and an entrance ramp to EB I-4.
- Convert the existing Daryl Carter Parkway overpass to a diverging diamond interchange



Reference: i4beyond.com

Schedule

Design Complete: Nov 2018 Construction Begin: SPR 2022




Interim Daryl Carter/Beachline (I-4 Beyond the Ultimate)





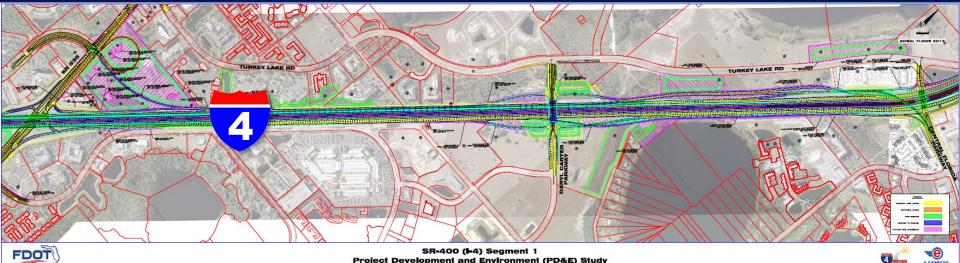
SR-400 (I-4) Segment 1 Project Development and Environment (PD&E) Study Daryl Carter Interchange (Interim Condition)







Complete Daryl Carter/Beachline (I-4 Beyond the Ultimate)







Williamsburg Town Hall Meeting Roadway Infrastructure Improvements March 12, 2020

Orange County – Public Works

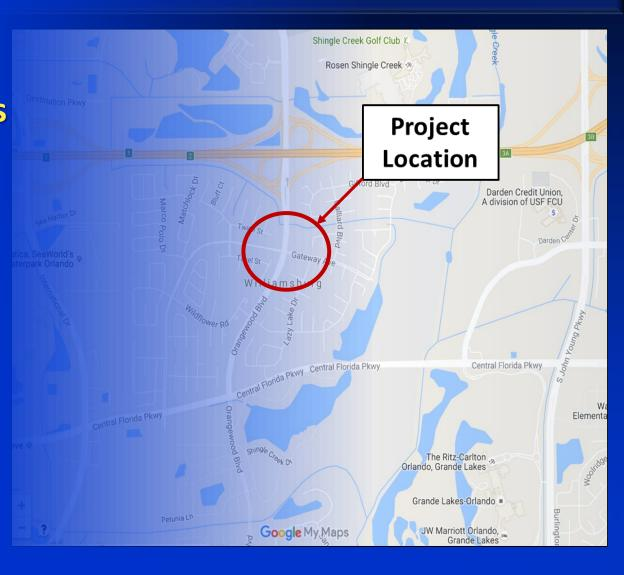
Williamsburg Town Hall

Orangewood Blvd./Gateway Ave. Signal Improvements

March 12, 2020



Background Issues
Existing
Crash data
Signal Warrant
Safety
Benefits
Project Status





High speeds on Orangewood Blvd.

High number of crashes

Operational Analysis

Speed Study – 85th % at 45 MPH

Traffic Signal Warrant based on 2019 data



Orangewood – Z Ln + LF Ln Gateway – 1 Ln + LT Ln + RT Ln Special Emphasis Crosswalks Sidewalks/Curb Ramps Intersection Lighting



- Warrant 1, Eight-Hour Vehicular Volume
- Warrant 2, Four-Hour Vehicular Volume
- Warrant 3, Peak Hour Vehicular Volume
- Warrant 4, Pedestrian Volume
- Warrant 5, School Crossing
- Warrant 6, Coordinated Signal System
- Warrant 7, Crash Experience
- Warrant 8, Roadway Network
- Warrant 9, Intersection Near a Grade Crossing

Warrant 1: 8-Hr. Vehicular Volume

Condition A - Minimum Vehicular Volume

Condition A is intended for application at locations where a large volume of intersecting traffic is the principal reason to consider installing a traffic control signal.

100% Satisfied:	✓ Yes	No
80% Satisfied:	✓ Yes	No No
70% Satisfied:	✓ Yes	No

Number of Lanes for moving traffic on each approach		Street (total of both		ooth		per hour o one directi	
Major	Minor	100% ^a	80% ^b	70% ^c	100% ^a	80% ^b	70% ^c
1	1	500	400	350	150	120	105
2 or more	1	600	480	420	150	120	105
2 or more	2 or more	600	480	420	200	160	140
1	2 or more	500	400	350	200	160	140

^a Basic Minimum hourly volume

^b Used for combination of Conditions A and B after adequate trial of other remedial measures

° May be used when the major-street speed exceeds 40 mph or in an isolated community with a population of less than 10,000

Record 8 highest hours and the corresponding major-street and minor-street volumes in the Instructions Sheet.

		Eight Highest Hours							
Street	7 - 8 AM	MA 9 - 8	1 - 2 PM	2 - 3 PM	3 - 4 PM	4 - 5 PM	5 - 6 PM	6 - 7 PM	
Major	818	853	749	901	992	1,224	1,475	1,152	
Minor	203	225	163	163	169	198	208	154	

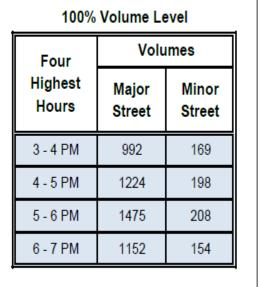
Existing Volumes

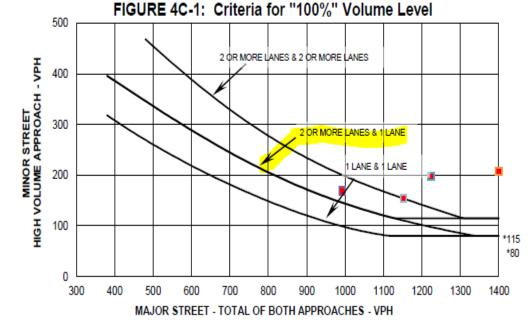
Warrant 2: 4-Hr. Vehicular Volume

WARRANT 2 - FOUR-HOUR VEHICULAR VOLUME

If all four points lie above the appropriate line, then the warrant is satisfied.	Applicable:	🗸 Yes 📃 No	
	Satisfied:	🗸 Yes 🗌 No	

Plot four volume combinations on the applicable figure below.





* Note: 115 vph applies as the lower threshold volume for a minor street approach with two or more lanes and 80 vph applies as the lower threshold volume threshold for a minor street approach with one lane.

Warrant 3: Peak Hr. Volume

WARRANT 3 - PEAK HOUR

If all three criteria are fulfilled **or** the plotted point lies above the appropriate line, then the warrant is satisfied.

Ves 🗌 No Applicable: ✓ Yes 🗌 No

Satisfied:

Unusual condition justifying use of warrant:

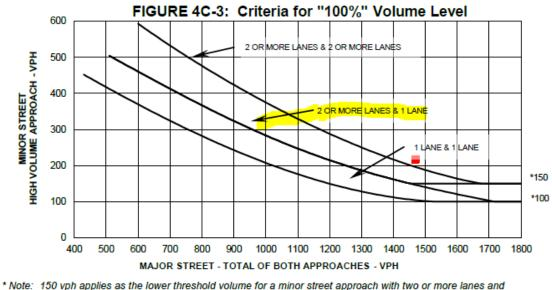
None

Record hour when criteria are fulfilled and the corresponding delay or volume in boxes provided.

Peak Hour 100% Volume				
Time	Major Vol.	Minor Vol.		
4:45 - 5:45 PM	1469	217		

Peak Hour 70% Volume					
Time	Major Vol.	Minor Vol.			

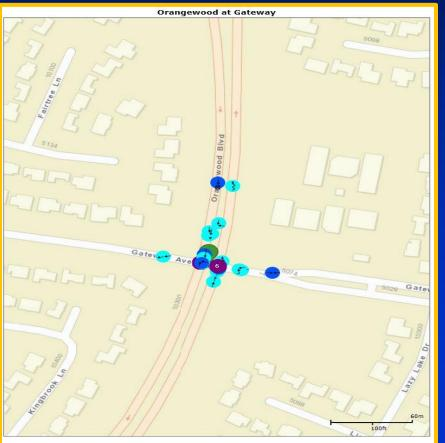
Criteria 1. Delay on Minor Approach Plot volume combination on the applicable figure below.



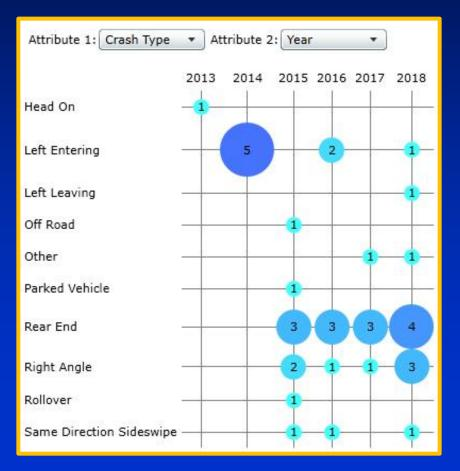
100 vph applies as the lower threshold volume threshold for a minor street approach with one lane.



38 Total Crashes No Fatalities



Crash Types



Source: Signal Four Analytics



Careless Driving	43%
Failure to Yield	31%
Improper Lane Change	6%
Improper Turn	3%
Disregard Stop Sign	17%

Signal Warranted

Warrant		Applicable	Satisfied	Comments
1A	Minimum Vehicular Volume	Yes	Yes	This warrant is met for eight hours of a average day.
1B	Interruption of Continuous Traffic	Yes	No	This warrant is not applicable as the average delay was below 60 seconds per vehicle (delay in excess of 60 seconds per vehicle in considered excessive).
2	Four Hour Vehicular Volume	Yes	Yes	The traffic volumes meet the 100% thresholds of this warrant for four hours of an average day.
3A	Peak Hour Delay	No	No	There is no unusual traffic generator near the study intersection. Therefore, this warrant is not applicable.
3B	P <mark>eak Hour Volum</mark> e	Yes	Yes	This warrant is met.
4	Pedestrian Volume	Yes	No	The pedestrian volumes do not satisfy this warrant.
5	School Crossing	No	No	This warrant is not applicable, as no schoo zone exists at the intersection.
6	Coordinated Signal System	No	No	This warrant is not applicable, as this intersection is not within a coordinated signal system.
7	Crash Experience	Yes	Yes	At least five crashes potentially correctable by installing a traffic signal within a twelve- month period are required to satisfy this warrant.
8	Roadway Network	No	No	This warrant is not applicable, as the intersection is not considered to be part of coordinated network.
9	Railroad Crossing	No	No	This warrant is not applicable, as there is no railroad crossing near the study intersection.



Design

- Design started February 2020
- Final Plans December 2020

Construction

- Bidding/Award January May 2021
- Construction Commencement June 2021
- Estimated Construction Cost
 - \$750,000

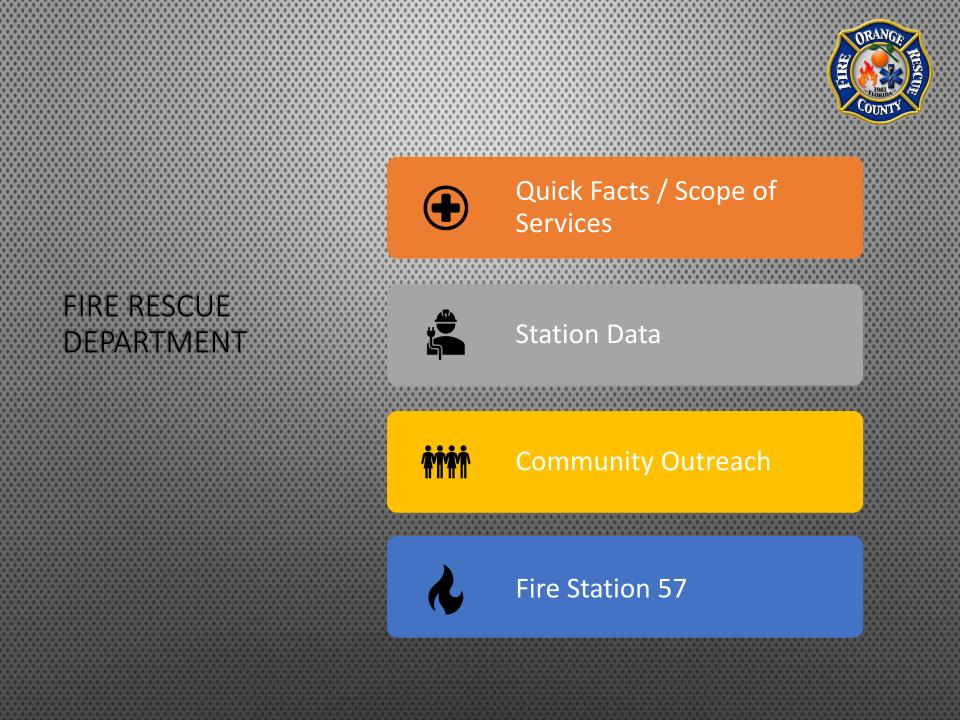


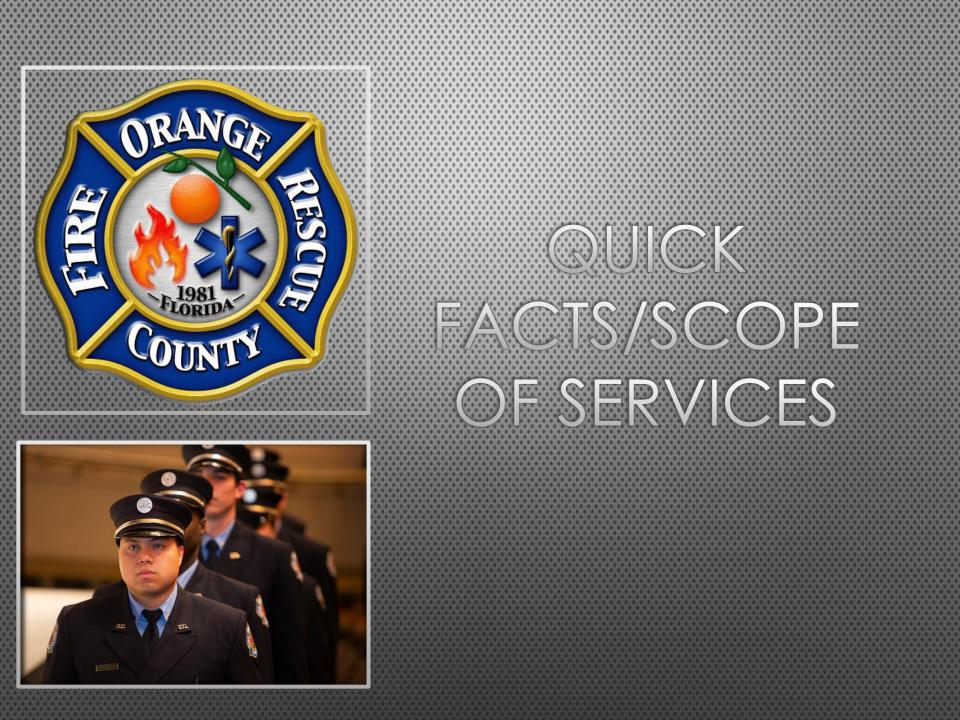
Humberto Castillero, PE, PTOE Orange County Traffic Engineer Public Works Department Humberto.Castillero@ocfl.net (407) 836-7891

WILLIAMSBURG COMMUNITY MEETING

LORIDA

Orange County Fire Rescue Department March 12, 2020







• 42 Fire Stations
• Over 126,693 Call Responses in FY19

QUICK FACTS

- Over 71,630 EMS Transports
- 1489 Positions
- Orange County Fire Rescue Holds:
- ✓ ISO Class-1
 ✓ CFAI Accredited Agency

Scope of Services











Fire Suppression

- Residential
- Commercial
- Industrial
- Urban Interface
- Rural

Emergency <u>Medical</u>

Technical <u>Rescue</u>

- High Angle
- Confined Space
- USAR
- Vehicle
 Extrication
- Dive Team

Scope of Services





911 <u>Communications</u>

- Call Answer/ Dispatch
- Pre-Arrival Instructions
- AVL/Mobile Data
- Notifications
- Municipal Services



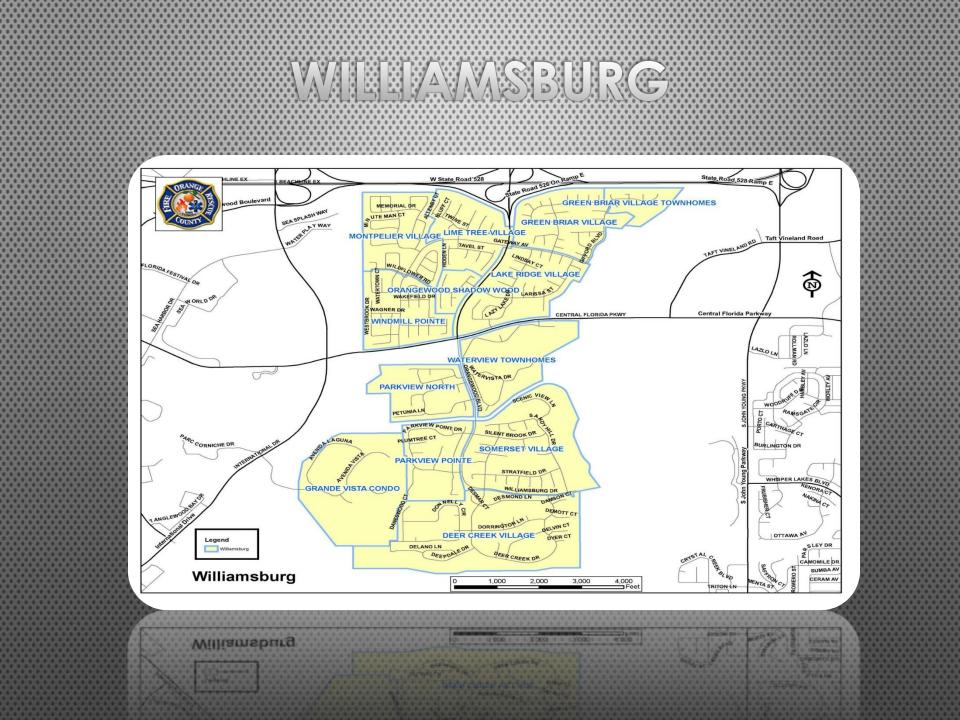


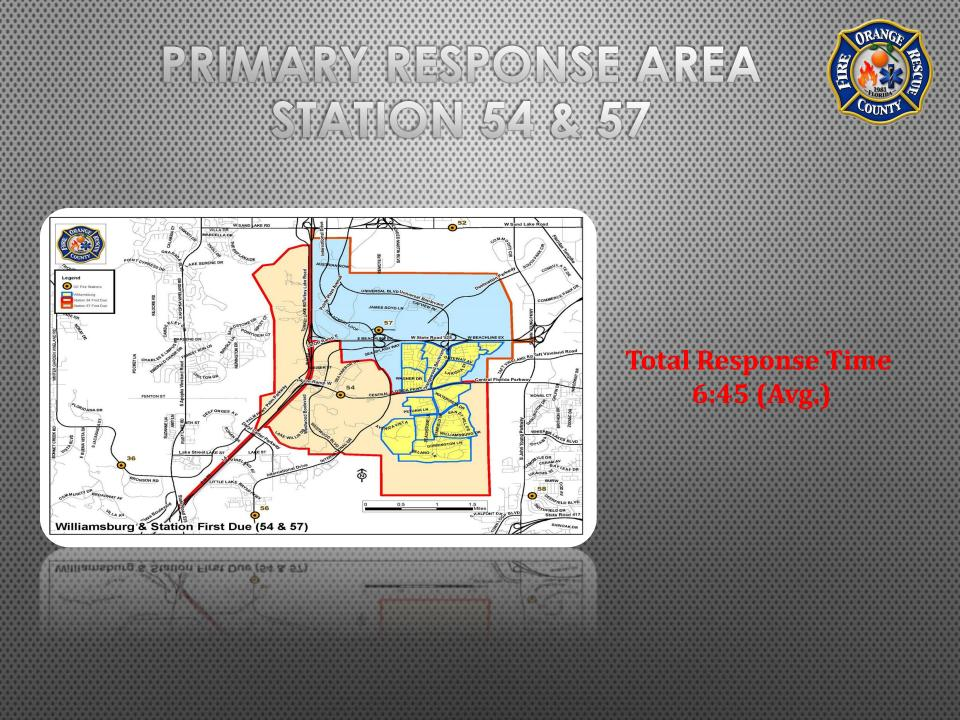


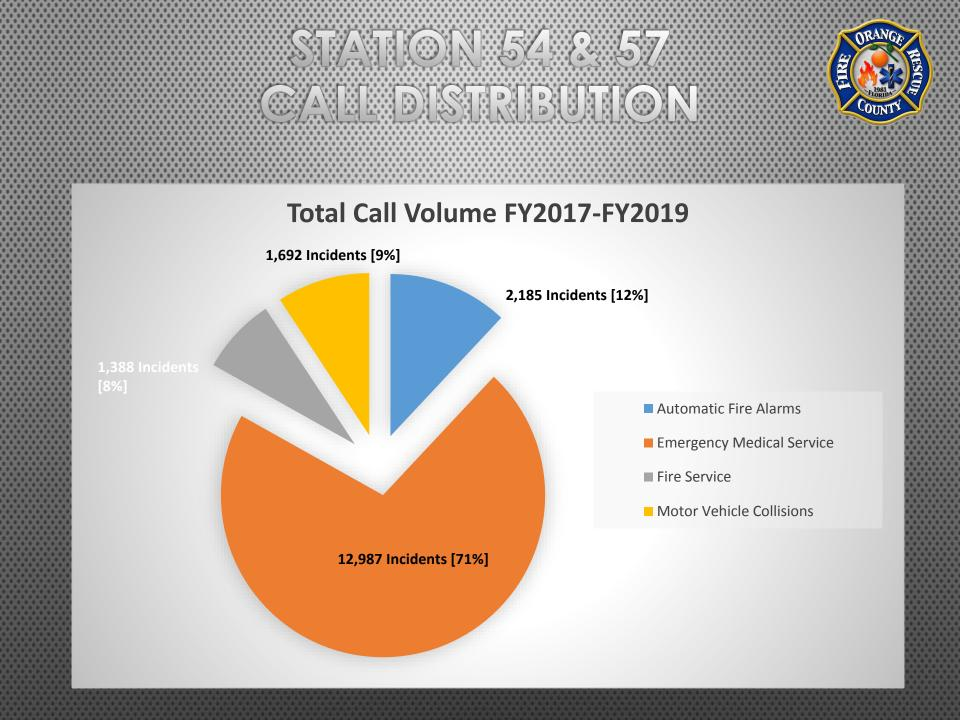
Fire Marshal

- Fire Inspections
- Plan Reviews
- Car Seat Checks
- Smoke Detector
 Distribution









Station 54 Apparatus

6500 Central Florida Parkway, Orlando, FL. 32821













Technical Rescue Trailer

"A Month in the Life" <u>Station 54</u>

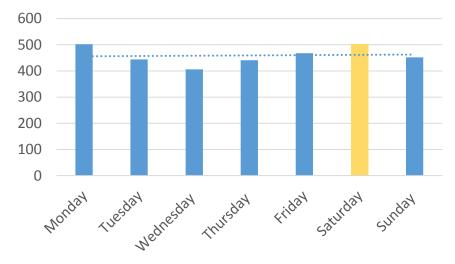


- ✓ 31 auto accidents (1 with entrapment)
- ✓3 structure fires
- ✓1 vehicle fires
- ✓ 59 fire service calls
- ✓ 3 HazMat incidents
- ✓ 233 Emergency Medical Service (EMS) calls
- ✓ 162 patients transported

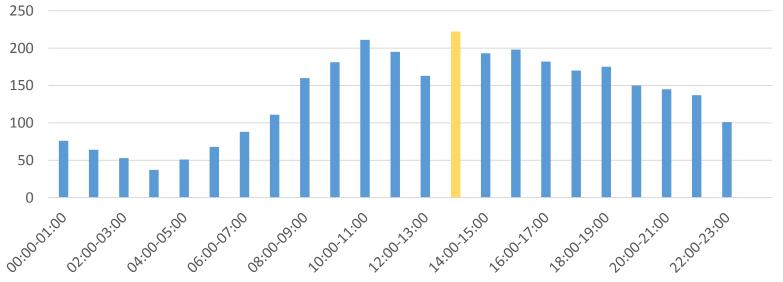


Station 54 Facts

Busiest Day of the Week



Busiest Time of the Day





Station 57 Apparatus







"A Month in the Life" <u>Station 57</u>

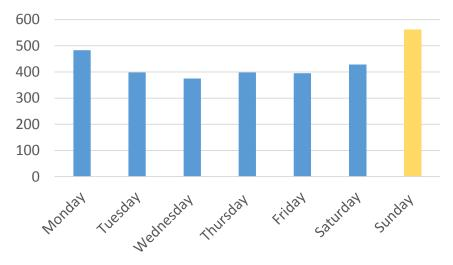


• 346 Unit responses in June including:

- ✓ 27 auto accidents
- ✓ 3 structure fires
- ✓ 2 vehicle fires
- ✓ 57 fire service calls
- ✓2 HazMat incidents
- ✓ 254 Emergency Medical Service (EMS) calls
- \checkmark 192 patients transported to area hospitals

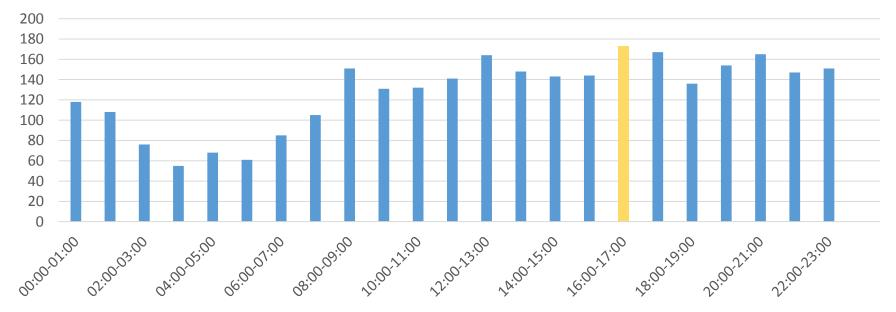
Station 57 Facts

Busiest Day of the Week





Busiest Time of the Day





Community Risk Reduction



QLAYER 2: BARRIERS

A child should never be able to enter the pool area unaccompanied by a guardian. Barriers physically block a child from the pool. Barriers include: child-proof locks on all doors, a pool fence with self-latching and selfclosing gates, as well as door and pool alarms. Pool covers may also be used but make sure it is a professional cover, fitted for your pool. A simple canvas covering can be a drowning hazard and entrap a child in the water.

3 LAYER 3: EMERGENCY PREPAREDNESS

The moment a child stops breathing there is a small, precious window of time in which resuscitation may occur. But only if someone knows what to do. Even if you're not a parent, it's important to learn CPR. The techniques are easy to learn and can mean the difference between life and death. In an emergency, it is critical to have a phone nearby and immediately call 911.

The Residential Swimming Pool Safety Act (Chapter 515, Florida Statutes) requires one of the following pool safety measures for pools built after October 1 2000-

- 1. A pool fence with self-closing, self-latching gate-enclosing the pool and providing no direct access to it.
- 2. An approved pool cover.
- 3. Alarms on all doors and windows leading out to the pool.
- 4. All doors providing direct access from the home to pool to have a self-closing, self-latching device with a release mechanism no lower than 54 inches above the floor.

The Department of Health recommends, at a minimum, using a combination of the barriers described above to help ensure your pool is equipped with approved safety features. For more information about the 515.29 Residential swimming pool barrier requirements, visit WaterproofFL.com/requirements.

Learn the steps you can take to protect Florida's children. Pool safety is everyone's responsibility. 1-877-362-8033 | WaterproofFL.com

water and marks have ever put to be average a

THE PROPER PHYSICAL BARRIERS SERVE AS A waterproofFL CRUCIAL LAYER OF PROTECTION.

Safety

There's nothing like outdoor grilling. It's one of the most popular ways to cook food. But, a grill placed too close to anything that can burn is a fire hazard. They can be very hot, causing burn injuries. Follow these simple tips and you will be on the way to safe grilling.

PROPANE Crills

Check the gas tank hose for leaks

before using it for the first time each year. Apply a light soap and water

solution to the hose. A propane leak will

release bubbles. If your grill has a gas

leak, by smell or the soapy bubble test,

and there is no flame, turn off the das

grill serviced by a professional before

gas while cooking, immediately get

away from the grill and call the fire

If the flame goes out, turn the grill and

FACTS

Name or Organization Here

Contact Information Here

July is the peak month for

gas off and wait at least 15 minutes

before re-lighting it.

grill fires.

(1) Roughly half of

the injuries

are thermal

burns.

involving grills

department. Do not move the grill.

using it again. If the leak does not stop, call the fire department. If you smell

tank and grill. If the leak stops, get the

SAFETY TIPS

-))) Propane and charcoal BBQ grills should only be used outdoors.
-))) The grill should be placed well away from the home, deck railings and out from under eaves and overhanging branches.
-))) Keep children and pets at least three feet away from the grill area.
-))) Keep your grill clean by removing grease or fat buildup from the grills and in trays below the grill.
-))) Never leave your grill unattended.
-))) Always make sure your gas grill lid is open before lighting it.


CHARCOAL GRILLS

-))) There are several ways to get the charcoal ready to use. Charcoal chimney starters allow you to start the charcoal using newspaper as a fuel.
-))) If you use a starter fluid, use only charcoal starter fluid. Never add charcoal fluid or any other flammable liquids to the fire.
-))) Keep charcoal fluid out of the reach of children and
- away from heat sources.

-))) There are also electric charcoal starters, which do
 - not use fire. Be sure to use an extension cord for
 - outdoor use
-))) When you are finished grilling, let the coals completely cool before disposing in a metal container.



Your Source for SAFETY Information NFPA Public Education Division • 1 Batterymarch Park, Quincy, MA 02169













Community Risk Reduction



storms happen all the time. Know what to do to keep you and your family safe when storms strike!

Outdoor Safety

- If you can hear thunder, you are within striking distance of lightning. Look for shelter inside a home, large building, or a hard-topped vehicle right away.
- Do not go under trees for shelter. There is no place outside that is safe during a thunderstorm.
- Wait at least 30 minutes after hearing the last clap of thunder before leaving your shelter.
- Stay away from windows and doors. Stay off porches.
-))) There is no safe place outside. Places with only a roof on sports fields, golf courses, and picnic areas are not safe during a lightning storm. Small sheds should not be used.
- If a person is struck by lightning, call 9-1-1. Get medical help right away.

H & Derson Is source by inducing call 9-1-9

Certer right dight included

Safety Tips

Indoor Safety

Turn off computers. Stay off corded phones, computers, and other things that put you in direct contact with electricity or plumbing. You **can use** a cell or cordless phone.

Do not wash your hands, bathe, shower, do laundry, or wash dishes.



SMOKE ALARMS ARE A KEY PART of a home fire escape plan. When there is a fire, smoke spreads fast. Working smoke alarms give you early warning so you can get outside quickly.

Smoke Alerens

SAFETY TIPS

- Install smoke alarms inside and outside each bedroom and sleeping area. Install alarms on every level of the home. Install alarms in the basement.
-) Large homes may need extra smoke alarms.
- It is best to use interconnected smoke alarms. When one smoke alarm sounds they all sound.
- Test all smoke alarms at least once a month. Press the test button to be sure the alarm is working.
-))) There are two kinds of alarms. Ionization smoke alarms are quicker to warn about flaming fires. Photoelectric alarms are quicker to warn about smoldering fires. It is best to use both types of alarms in the home.
- D A smoke alarm should be on the ceiling or high on a wall. Keep smoke alarms away from the kitchen to reduce false alarms. They should be at least 10 feet (3 meters) from the stove.
- People who are hard-of-hearing or deaf can use special alarms. These alarms have strobe lights and bed shakers.

Replace all smoke alarms when they are 10 years old.

FACTS

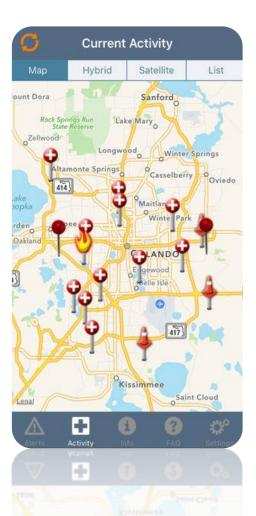
Smoke alarms should be installed inside every bedroom, outside each sleeping area and on every level. Smoke alarms should be connected so when one sounds, they all sound. Most homes do not have this level of protection.

 Roughly 3 out of 5 fire deaths happen in homes with no smoke alarms or the alarms are not working.



Smartphone Apps















New



March 12, 2020

WILLIAMSBURG TOWN HALL

Sheriff John W. Mina Acting Captain Ken Parker



ORANGE COUNTY SHERIFF'S OFFICE



MISSION STATEMENT

The Orange County Sheriff's Office is committed to excellence in law enforcement, reducing crime and the fear of crime, ensuring the safety of our residents and visitors, while enhancing trust through community engagement.

ORANGE COUNTY SHERIFF'S OFFICE VALUES

REDUCE CRIME

Reduce crime, the fear of crime, and keep our residents and visitors safe

TRUST & TRANSPARENCY

Work diligently to enhance trust through transparency and community engagement

DIGNITY & RESPECT

Treat all members of the public with dignity and respect

COMMUNITY


Demonstrate a strong commitment to the communities we serve and enhance quality of life throughout Orange County

INTEGRITY

Maintain the highest levels of integrity and professionalism while delivering excellent service

SAFETY & WELLNESS

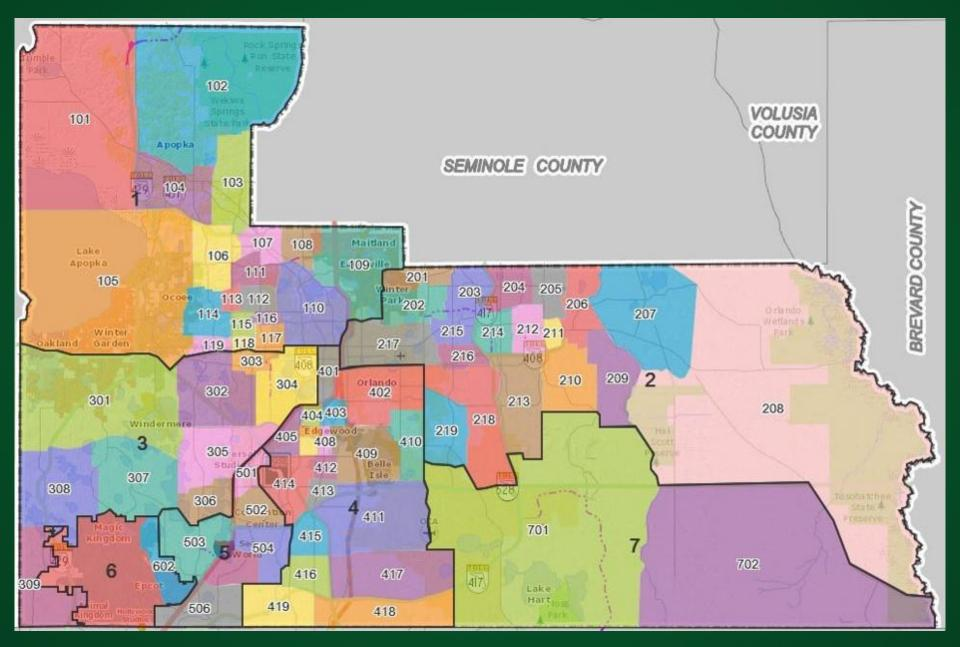
Incorporate the best training, equipment, and programs for the safety, health, and wellness of all employees



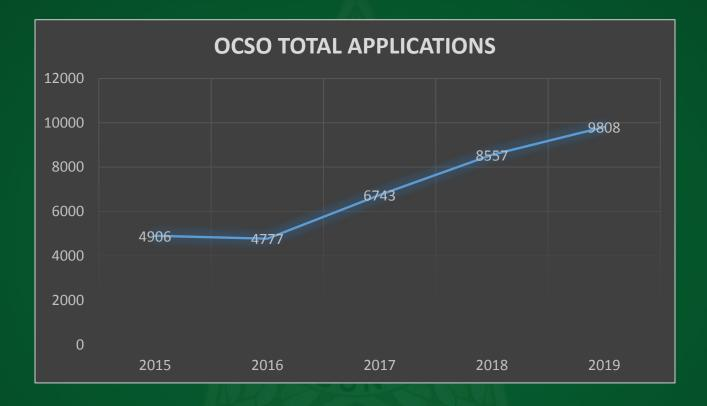
Central Florida is Seeing Tremendous Growth

- According to the Orlando Economic Partnership, the Central Florida region is projected to add more than 1,500 people every week for the next 11 years
- About 30 percent of them will settle in Orange County
- In planning for this continued growth, we have made some changes to the way the county is patrolled by our deputies

New Sector Boundaries



Recruiting: Attracting and Retaining the Best Talent



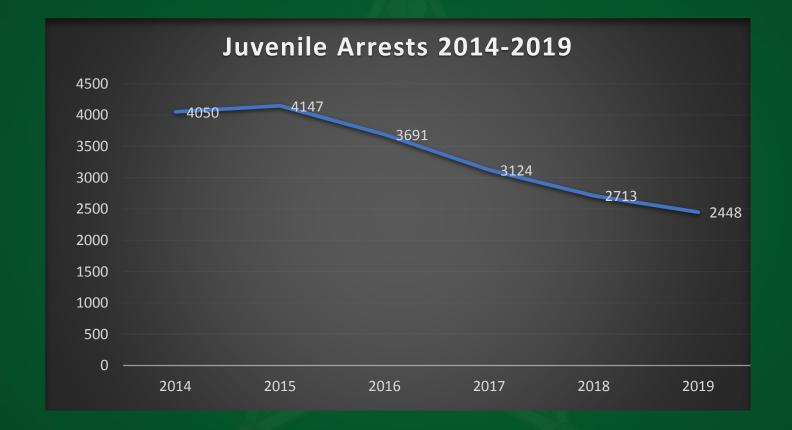
- In 2019, 9,808 people applied for jobs with OCSO
- In 2019, we hired more than 160 Deputies
- In 2018, we hired 140 Deputies

Recruiting Military Veterans



Nearly 40 percent of the new hires in 2019 have served in the military

Juvenile Arrests down nearly 40 percent since 2014



In 2019, OCSO made 2,448 juvenile arrests, and we expect the downward trend to continue

School Resource Deputies: Keeping Our Kids Safe



Deputies provide bell-to-bell coverage in all traditional schools in OCSO jurisdiction

Safety Measures in Schools

- The Orange County Sheriff's Office has purchased (\$199,000) and installed 128 gun safes in our 121 schools
- All School Resource Deputies undergo extensive training in Active Shooter response and "single deputy response"
- OCSO has real-time access to roughly 6,000 video cameras in Orange County Public Schools
- Deputies and analysts in our Analytics, Intelligence and Monitoring (AIM) unit can instantly give valuable intelligence to Deputies

Opioid Epidemic: A Constant Battle

2019 YTD: **187** overdose deaths 2018 YTD: **185** overdose deaths



EVERY DAY, 115 AMERICANS DIE AFTER OVERDOSING ON OPIOIDS.

OCSO Deputies have administered Narcan more than 479 times since May, 2016

Narcan has been a valuable tool – and it has saved lives!

Keeping Crime Guns Off Our Streets

In July 2019, during two burglaries, 50 guns were stolen and in the hands of criminals – because they weren't locked up by the gun shop and pawn shop





Source: Orange County Sheriff's Office

That's why I am calling for a law requiring gun and pawn shops to secure their firearm inventory at night

Telling the OCSO Story

Orange County Sheriff's Office @ @OrangeCoSheriff · Dec 20, 2019 It's almost time! OCSO SWAT spreading some holiday cheer at @APHospital! SWAT operators will rappe! from the roof and on the way down, they'll wave to some of the kids, staff and @SheriffMina!





Orange County Sheriff's Office @ @OrangeCoSheriff · Feb 7 ~ Get ready for #TweetfromtheBeat! TONIGHT, right here, between 6pm and 10pm.

Join us to get a behind-the-scenes look of OCSO deputies keeping Orange County safe!

















OCSO Deputies rescue man from burning car Orange County Sheriff's Offi... 3M Views

It's OK to not be OK Orange County Sheriff's Offi... 431K Views

Orange County Sheriff's Office SWAT Team

Orange County Sheriff's Offi... 10K Views

OCSO deputy finds brother on 23andMe Orange County Sheriff's Offi...

20K Views

Trained as a law enforcement officer Corporal Rougeux is... Orange County Sheriff's Offi...

5.3K Views

Puppy Dorian Update Orange County Sheriff's Offi... 6.9K Views



Orange County Sheriff's Office @ @OrangeCoSheriff · Jan 18 We are excited to be at Town of @eatonville_ff's Dr. Martin Luther King Jr. parade celebration . We haven't started yet so come on over and join us!



BEHIND THE STAR





Orange County Sheriff's Office ② @OrangeCoSheriff · Dec 23, 2019 ✓ Our deputies were overjoyed to gather and donate Christmas presents for the residents of the Russell Home. They house people with special needs and disabilities from the ages of 12 weeks to 70. Great work by all involved!



2020-01-10 T10:00:05Z AXON FLEX 2 X83086917



Community Involvement



It's integral to everything we do

Fighting Crime

- Our top priority is making sure that Orange County remains a great place to live, work and visit
- Our crime fighting initiatives are the key to that
- We monitor any crime trends closely and we deploy our myriad resources to tamp down crime
- In 2019, OCSO made 25,476 arrests (13,220 felonies and 12,256 misdemeanors)
- 2019, the Sheriff's Office initiated more than 50 crime fighting special operations

Crime Overview

2019 VS 2018

- Overall Crime in Orange County was DOWN -1%
- Overall Burglary Crimes in Zone 50A (Williamsburg) was DOWN -9%
- There were 6 additional residential burglaries
- Auto Theft was DOWN -28%

Contact Information

Acting Captain Ken Parker

6817 Westwood Boulevard Orlando, Florida, 32821 407-354-0889 – Office Ken.Parker@ocfl.net

QUESTIONS?



